



Feel the difference

Whether you spend a few hours, a weekend or the whole summer onboard a Nimbus, it's an unforgettable experience. Nimbus boats offers exceptional comfort, innovative design, quality through genuine craftsmanship and are built according to the highest safety standards. Welcome to the world of Nimbus and feel the difference.

Introduction and core values	06 - 13
Nova series 27, 30, 35, 43	14 - 41
R-series 230, 250, 300	42 - 53
Coupé series 335, 365	54 - 69
Classic Coupé series 320,, 380	70 - 79
Commander series 340, 380	80 - 89
Technical specifications	90 - 93
The Nimbus Store - Accessories	94 - 105







A life in style and comfort











Award winning design

9



Superior quality - a result of the tradition of genuine craftsmanship












Power is nothing without control - safety always comes first








The Nova series memories of perfect days with friends and family

beautifully crafted boats with endless possibilities that make those memorable days a reality




























































































































The R-series true racing legacy designed for pleasure

a hull designed for pure performance equipped with all the luxurious comfort you can possibly think of























































When it comes to Coupé Cruisers history speaks for itself

with more than 3500 boats sold since the start in 1968




















































































Classic Coupé Cruisers timeless beauty and design

Nimbus classics that never goes out of style













































The Commander series - built for the seasoned yachtsman who seek to go further and explore in luxury

The Yachtsman's Yacht



























































27 NOVA S

OVERALL LENGTH	8,10 m
BEAM	2,75 m
DRY WEIGHT	2 650 kg
BATTERIES	4 x12V-75 Ah
FUEL CAPACITY	240
WATER CAPACITY	100
REFRIGERATOR CAPACITY	42
ENGINE ALTERNATIVES	D3-200/DP 147 kW (200 hp)
	D3-220/DP 164 kW (220 hp)
	🏞 D4-260/DPH 191 kW (260 hp)





35 NOVA

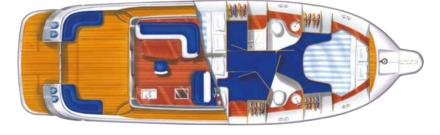
OVERALL LENGTH		11,45 m
BEAM		3,35 m
DRY WEIGHT		5 800 / 6 300 kg
BATTERIES		4x12V-75 Ah
FUEL CAPACITY		600
WATER CAPACITY		120
REFRIGERATOR CAPACITY		65
ENGINE ALTERNATIVES	10	D6-370/DPH 272 kW (370 hp)
	-	2 x D4-260/DPH 191kW (260 hp)



31 NOVA S

OVERALL LENGTH	9,60 m
BEAM	3,10 m
DRY WEIGHT	4 200 kg
BATTERIES	5x12V-75 Ah
FUEL CAPACITY	300
WATER CAPACITY	130
REFRIGERATOR CAPACITY	49
ENGINE ALTERNATIVES	D4-260/DPH 191kW (260 hp)
and the same of th	D4-300/DPH 221kW (300 hp)
J**	D6-330/DPH 243 kW (330 hp)





43 NOVA

OVERALL LENGTH		13,10 m
BEAM		3,90 m
DRY WEIGHT		8 800 kg
BATTERIES		8x12V-75 Ah
FUEL CAPACITY		2 x 500 l
WATER CAPACITY		400
REFRIGERATOR CAPACITY		85
ENGINE ALTERNATIVES	<	2 x D6-370 272kW (370 hp)
	10	2 x D6-370/DPH 272kW (370 hp)
		VOLVO PENTA



230 R

OVERALL LENGTH	7,10 m
BEAM	2,40 m
DRY WEIGHT	1 850 kg
BATTERIES	2x12V-75 Ah
FUEL CAPACITY	180
WATER CAPACITY (option)	55
ENGINE ALTERNATIVES	5,0 GXi/DP 201kW (270 hp)
	5,7 GXi/DP 239kW (320 hp)
	₱ D3-200/DP 147 kW (200 hp)
	₱ D3-220/DP 164 kW (220 hp)



300 R

OVERALL LENGTH	9,15 m
BEAM	3,10 m
DRY WEIGHT	4 200 kg
BATTERIES	4x12V-75 Ah
FUEL CAPACITY	300
WATER CAPACITY	110
REFRIGERATOR CAPACITY	42
ENGINE ALTERNATIVES	₱ D6-370/DPH 272 kW (370 hp)

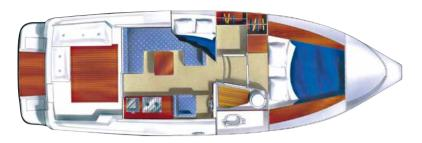
VOLVO PENTA



250 R

OVERALL LENGTH	7,50 m
BEAM	2,60 m
DRY WEIGHT	2 500 kg
BATTERIES	4x12V-75 Ah
FUEL CAPACITY	200
WATER CAPACITY	70 I
REFRIGERATOR CAPACITY	30
ENGINE ALTERNATIVES	5,7 GXi/DP-S 239kW (320 hp)
	₱ D4-260/DPH 191kW (260 hp)
	₱ D4-300/DPH 221kW (300 hp)





320 COUPÉ

OVERALL LENGTH	9,80 m
BEAM	3,20 m
DRY WEIGHT	3 700 kg
BATTERIES	4x12V-75 Ah
FUEL CAPACITY	340
WATER CAPACITY	180
REFRIGERATOR CAPACITY	65
ENGINE ALTERNATIVES	V D4-225 165kW (225 hp)
	V D4-260 191kW (260 hp)





335 COUPÉ

OVERALL LENGTH		10,27 m
BEAM		3,20 m
DRY WEIGHT		4 500 kg
BATTERIES		6x12V-75 Ah
FUEL CAPACITY		480
WATER CAPACITY		190
REFRIGERATOR CAPACITY		65
ENGINE ALTERNATIVES	<	D4-225 165kW (225 hp)
	<	D4-260 191kW (260 hp)
	<	D4-300 221kW (300 hp)



365 COUPÉ

OVERALL LENGTH		11,37 m
BEAM		3,50 m
DRY WEIGHT		6 300 kg
BATTERIES		8x12V-75 Ah
FUEL CAPACITY		700
WATER CAPACITY		200
REFRIGERATOR CAPACITY		85
ENGINE ALTERNATIVES	<	D6-370 272 kW (370 hp)
	<	2 x D4-225 165kW (225 hp)
	<	2 x D4-260 191kW (260 hp)
	*	2 x D4-300 221kW (300 hp)



380 COUPÉ

OVERALL LENGTH	11,50 m
BEAM	3,60 m
DRY WEIGHT	6 800 kg
BATTERIES	6x12V-75 Ah
FUEL CAPACITY	755
WATER CAPACITY	300
REFRIGERATOR CAPACITY	85
ENGINE ALTERNATIVES	√ 2 x D4-260 191kW (260 hp)
	2 x D4-300 221kW (300 hp)
	VOLVO

VOLVO PENTA



340 COMMANDER

OVERALL LENGTH	10,30 m
BEAM	3,40 m
DRY WEIGHT	5 300 kg
BATTERIES	6x12V-75 Ah
FUEL CAPACITY	400
WATER CAPACITY	200
REFRIGERATOR CAPACITY	85
ENGINE ALTERNATIVES	2 x D3-200 147 kW (200 hp)
	√ D6-330 243kW (330 hp)
	VOLVO PENTA





380 COMMANDER

OVERALL LENGTH		11,50 m
BEAM		3,60 m
DRY WEIGHT		6 800 kg
BATTERIES		6x12V-75 Ah
FUEL CAPACITY		755
WATER CAPACITY		430
REFRIGERATOR CAPACITY		130
ENGINE ALTERNATIVES	Y	2 x D4-260 191kW (260 hp) 2 x D4-300 221kW (300 hp)

VOLVO PENTA

The specifications are approximations and subject to variance. We reserve the right to make changes without further notice. Some equipment shown may be optional extras and some options may not be available. For detailed information please see technical specification or contact your local dealer. See www.nimbusboats.com for further contact information and extra material.




The Nimbus Store online

now you can order accessories and spareparts for your boat and family any time night or day

In our new web shop you will find all our essential accessories and attractive extras. Our payment function allows you to shop securely with a credit card. We constantly update both information and products. Remember to take a look now and again, as you never know what campaigns might be running. Have a wonderful boating summer.





Tailored bed mattresses

"The feeling of being home at sea". We are focusing even more on comfort with our new bed mattresses made in polyeter "Supersoft". The mattress is 6 cm thick and decorated with Nimbus quilted fabric.





Tablecloth set

Product: 3561 -Marine galley set with tablecloth and 2 tea towels packed in a practical duffel bag.



Blanket

Product: 4068 -Cable knitted throw in 100% cotton. Sizes: 130x170 cm



Towels

Product: 3689/3690 – Luxurious towel set in supersoft terry towelling. Consists of 1 hand towel 50x70cm and 1 shower towel 70x130cm.



Beach Towel

Product: 4241 -Comfortable beach towel with printed NImbus design and graphics. Size150x100cm.



"Långedrag" bedding set

Product: 3191 -Nimbus designed bedding set in delightful cotton quality. Duvet cover, 2 pillowcases in two colours and a large bottom sheet.



New cushion set "Design edition"

Product: 4024 -We have added to our cushion range with a new exclusive set of 4 specially-made cushions.



Cushion set "Scandinavian"

Product: 2118 Three different pillows, design by Nimbus. Boat styling with comfort.



Cushion set "Exclusive"

Product: 2119 -Three different pillows, design by Nimbus. Boat styling with comfort.







Windstopper W

Product: 4116, Size S-XL Button Zip windproof garment designed and shaped for women. Striped in matchingcolors with lot's of woven details.



Windstopper M

Product: 4120, Size S-XXXL High collar button/zip windproof jersey. One hundred percent cotton, matched in navy and white with striped cuffs.



Nimbus Polo

Product: 4080 Size: S-XXXL Classic polo pique in combed cotton, striped taping in arm neck and slit.



Nimbus Polo

Product: 4086 Size: S-XXXL Classic polo pique in combed cotton, striped taping in arm neck and slit.



Crew jacket

Product: 2562 – Waist-length casual jacket in hi-res breathable membrane, waterproof with taped seams. Available in sizes: S-XXL.



Sailing Jacket

New model. Henri Lloyd classic sailing jacket.
Available during spring 2011.



Shorts

Product: 4092 Size: S-XXL Classic 3/4 shorts from Nimbus.



Performance hat

Product: 4069 Rib knitted hat in 100% cotton.



2011

Seat cushion

New arrival - Nimbus designed seat cushion. Fits perfectly with Nimbus standard teak chair.



Toilet bag

Product: 3752 - Smart toilet case in canvas, with ahook for hanging.



Laptop case

Product: 3754 - Laptop case with special protection interior for 15 inch std. laptop.



Umbrella

Product: 3733 - Large umbrella made in glassfibre for extra strength.



2011

Nimbus cap

Attractive summer cap for Nimbus crew. One Size fits all. Available during spring 2011.



The bag

Product: 3700 - Weekend bag with leather handles. Made of waxed canvas. Approx. 42 litres.



The superbag


Product: 3701 - Large trunk/ sailor bag with leather handles. Made of waxed canvas. Approx. 85 litres.



Life vest

Product: 3935 - Classic Nimbus design. Available in sizes XS-XXL.





Nimbus in art

Product: 3707 - Painted by well-known west coast artist Carl-Michael Ström. The title of the artwork is "Evighetsmaskinen" (Perpetual motion machine) and it symbolises Nimbus over time. A limited batch of prints will be produced and a number of framed copies will also be available. Most of the new Nimbus boats will have a copy hung on board. The painting is delivered with a frame with glass. Width 33,5cm Heigth: 45 cm

Fender Covers

Nimbus classic fender covers made of stretch material with embroidered logo, protects the hull and prevents squeaking. The perfect gift or for those of you who want that crispy new feeling. Available in four sizes.



Barometer, clock & thermometer

Product: 1807 barometer
Product: 1808 clock
Product 1809 thermometer
instruments in brushed steel.



Design key ring

Product: 4145
Exclusive key ring in metal and black leather.





Onboard carpet

Product: 1708
New designed onboard
carpet from Nimbus. Size
40x60 cm.



Key ring

Product: 1218

Nimbus classic floating key ring.





Wrist watch - Nimbus design

Product: 3314 New arrival

Limited edition, only 300 pcs.

Stainless steel with black leather band. Every watch is marked with a number. (xxx/300). 50 meter water resistant. Delivered in a black box branded with Nimbus logo.







Our availability is your guarantee

Security for you as a customer is not just about having the right equipment on board your boat. It's also about the fact that we always have the most essential spare parts and wearing parts in stock in case they are needed. We know that things can happen without warning. If it does you want to feel secure in the knowledge that the necessary parts are readily available from us. With our products you can feel secure in every way.

Short trips & going ashore

Nimbus specially-designed rubber boats are perfect as tenders/towing dinghies. Or perhaps simply for the children to have fun with. Inflatable v-bottom with high-pressure floor. Max. engine 6 hp. Very high quality with numerous safety details. Visit our web shop at www.nimbusboats.com for further information.



Nimbus crockery and cutlery

Product: 2058 Nimbus complete place settings for 6 people. Elegant summer dining on the afterdeck or flybridge with Nimbus tableware.

www.nimbusboats.com/shop





THE MODEL RANGE



